Project:	Туре:	Date:	Notes:	
----------	-------	-------	--------	--





## SBL6S-LED Square Bollard



#### **IDEAL APPLICATIONS**



### **DESCRIPTION:**

Field adjustable bollards with CCT and lumen select options in an elegant, square design. These bollards are ideal for pathway lighting in commercial and residential applications such as condos, townhouses, office buildings, university campuses, shopping malls, and more.

### **FEATURES:**

- CCT Select luminaire that allows the Installer to choose between 3000K/4000K/5000K at the time of installation.
- Lumen adjustable bollard with options for 2600 lumens at 22W, 2000 lumens at 16W, or 1600 lumens at 12W.
- Robust construction with extruded aluminum shaft, cast aluminum head and base.
- Corrosion resistant powder coating. Salt Spray tested for 1000 hours.
- Polycarbonate lens with UV inhibitors to prevent yellowing from the sun.
- · Anchor bolts and template included.
- IK08 rated to withstand mechanical impact.

PECIFICATIONS	SBL6S-LED
Tested Wattage (Maximum)	21.67 W
Tested Lumens (Maximum)	2607.69 Lm
Efficacy	120.34 Lm/W
Voltage	120-277V
CCT	Variable Kelvin (3000K/4000K/5000K)
CRI	86.8
Dimming	0-10V Dim (5% to 100%)
THD (%)	8.01%
Power Factor	0.994
Surge Suppresion	2kV
Beam Distribution	Type V - 360 Degree
LED Life (L76)	100,000 hours
Housing Finish	Bronze
Housing Details	Extruded aluminum shaft, Cast aluminum head with and base
Lens Details	Clear Polycarbonate
Mounting	Surface mount
Height	42.1"
Operating Temp.	-40°C to +40°C(-40°F to 104°F)
Certifications	UL, Wet Location, IP65, DLC Premium

Specs shown are maximum wattage 4000K at 120V







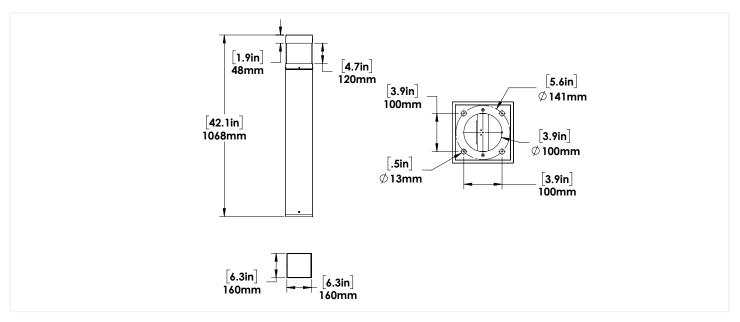








# **DIMENSIONS:**




AMPERAGE DRAW & SURGE PROTECTION						
	CURRENT (A)			SURGE PROTECTION (kV)		
	120V	208V	240V	277V	120-277V	
SBL6S-LED	0.19A	0.11A	0.1A	0.09A	2kV	
LUMEN ADJUSTABLE SETTINGS						
Power (W)	22			16	12	
Lumens (Im)	2607		2000		1620	
TM-21 ESTIMATED LUMEN MAINTENANCE						
	50,000 Hours			75,000 Hours	s 100,000 Hours	
SBL6S-LED	87	.1%		81.3%	75.9%	

Life hours are derived from IESNA LM-80 testing report and projected per IESNA TM-21calculations.

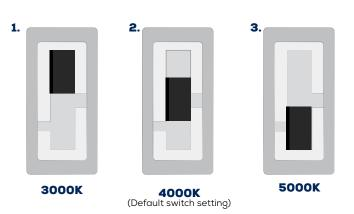


### **CCT SELECTABLE SWITCH**



- **1.** 3000K
- **2.** 4000K
- **3.** 5000K

The switch is located inside of the fixture.



### Easily change the colour temperature with the flip of a switch.

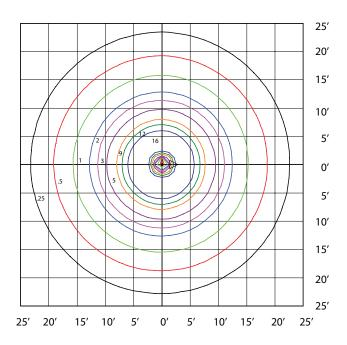
- 1. TOP position = 5000K
- **2.** MIDDLE position = 4000K
- 3. BOTTOM position = 3000K



#### SBL6S-LED22A12-B-VK-T5-BRZ-DIM 22 WATTS 4000K

Total Lumens = 2895

Maximum Calculated Value = 21.30 Fc



# **ORDERING GUIDE:**

SBL6S	LED22A12	В	VK	Т5	BRZ	DIM
Fixture	Wattage	Voltage	Colour Temp.	Optics	Finish	Dimming
	LED22A12	B - 120-277V	VK - Colour Selectable (3000K/4000K/ 5000K)	T5-360 Degree	BRZ - Bronze	DIM - 0-10V Dimming

Note: Anchor bolt set of 3 and template included in package

STOCK CODE	DESCRIPTION
081347	SBL6S-LED22A12-B-VK-T5-BRZ-DIM