roject:		Туре:		Date:		Notes:	
---------	--	-------	--	-------	--	--------	--



LHB3S-LED Linear Highbay LED



IDEAL APPLICATIONS



Manufacturing 🗸



Warehousing



Commercial Spaces

DESCRIPTION:

The LHBS-LED series is an easy to install fixture that provides welldistributed uniform lighting and is ideal for large indoor spaces such as warehousing, commercial spaces and manufacturing applications. LHBS-LED is an ideal one-for-one replacement for conventional lighting systems such as HID and fluorescent.

FEATURES:

Construction

· Steel housing with a white powder paint finish. Standard unit comes with a polycarbonate matte lens.

Electrical

· Standard fixture has a high efficiency LED driver that operates at 120-347V. Drivers have a 6KV internal surge suppressor. The operating temperature is -25°C to +50°C. Optional 20W Battery Back Up available.

Light Performance

• Standard unit comes with a dedicated CCT of 4000K or 5000K. The fixture has a CRI of 80. The fixture has a beam angle distribution of 90 degrees.

Controls

- 12V DC Motion Sensor (easy to install with twist lock mechanism), Motion Sensor Remote Control (for custom confugrations) are offered separately.
- Factory Installed Option: Lutron Athena Wireless Node allows zone and control changes digitally and wirelessly in a smart control system.

Mounting

• Standard fixture comes with suspending chain (6ft long). Wire Guard and Surface/pendant mount kit (used for surface or pendant mountings) are offered separately.

	LUBAC LEDAGO
SPECIFICATIONS	LHB3S-LED300
Watts (W)	301.6
Lumens	41006.5
Efficacy (Lm/W)	136
Voltage	120-277V, 120-347V
Colour Temp	4000K 5000K
CRI	80
Dimming	0-10V Dimming (10-100%)
THD	15%
PF	0.9
Beam Distribution	90 Degrees
LED Life @ 100,000 hours	81%
Housing Finish	White*,
Housing Details	Steel
Lens Details	PC Matte Lens
Mounting	Surface Mount, Pendant Mount, Suspended Mount*
Number of Conduit Entries	6
Operating Temp.	-25°C to +50°C
Options Sold Separetely	Surface/Pendant Mount Kit, Wire Guard, DC Motion Sensor (Microwave), DC Motion Sensor Remote Control, 10 ft Power Cord
Factory Installed Options	9W Battery Back Up (BBK is available for 120-347V only, Rated to operating temperature of (10°C to +60°C) Lutron Athena Wireless Lighting Control
Certifications	UL, Damp Location Rated, 5 Year Warranty, IP20, DLC Premium

^{*}Standard Configuration





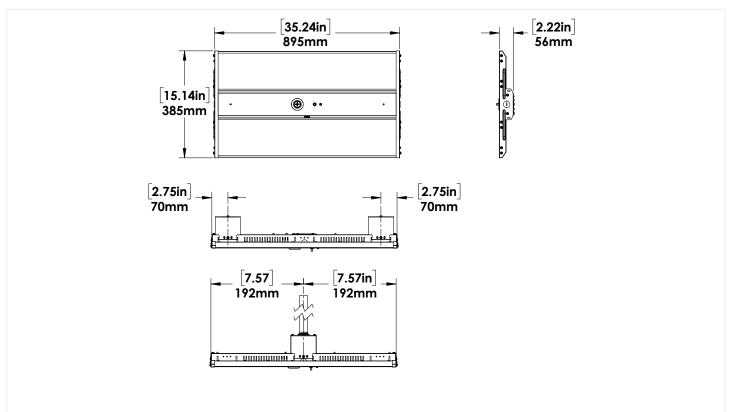








DIMENSIONS:



AMPERAGE DRAW & SURGE PROTECTION						
	CURRENT (A)			SURGE PROTECTION (kV)		
	120V	208V	240V	277V	347V	120-347V
LHB3S-LED300	2.63A	1.52A	1.32A	1.14A	0.91A	6kV
TM-21 ESTIMATED LUMEN MAINTENANCE						
	50,000 Hours			75,000 Hours		100,000 Hours
LHB3S-LED300	90.3%			85.7%		81.4%
WEIGHTS (lbs)						
LHB3S-LED300			18			



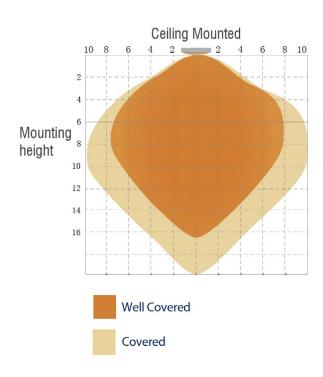
LHBS DC MOTION SENSOR (MICROWAVE) SETTINGS

SENSOR SPECIFICATIONS

SPECIFICATIONS				
Operating Voltage	12V DC			
Operating Current	30mA			
Output	0-10V DC			
Stand-by Power	0.5W			
Frequency	5.8GHz +/-75MHz			
IP Rating	IP65			
Detection Angle	30° - 150°			
Mounting Height	Max 15m (50ft)			
Brightness	70%/80%/90%/100%			
Sensitivity	20%/50%/75%/100%			
Hold time	10s/1min/10min/30min			
Daylight threshold	10Lux/30Lux/50Lux/100Lux/ Disabled			
Stand-by time	1min/30min/60min/+∞			
Stand-by Dimming Level	10%/20%/30%/50%			

DEFAULT SETTINGS			
Brightness	70%		
Sensitivity	20%		
Hold time	10s		
Daylight threshold	Disabled		
Stand-by time	+∞		
Stand-by Dimming Level	10%		

SENSOR DETECTION RANGE (M)





LHBS DC MOTION SENSOR REMOTE CONTROL SETTINGS

		SPECIFICATIONS	
		BUTTON	FUNCTION
	BRIGHTNESS	ON/OFF	Long press until the brightness indicator light is on. Then press to permanently turn on and off the fixture.
	HOLD TIME	BRIGHTNESS	Sets the highest light fixture brightness when motion is detected.
	10S 1M 10M 30M	SEND	Uploads the selected remote-control parameters to the light fixture sensor.
	10% 20% 00% 60%	HOLDTIME	The time the light fixture will remain at the brightness setting after it detects motion.
	(+∞ (1M) (30M) (30M)	STAND-BY DIM	The Dim level that the light fixture will dim down after the Hold Time has expired.
	00% 60% 75% 00% 0AYLGGT 10 80 80 100	STAND-BYTIME	The time the light fixture will remain in the Stand-by dim state before it shuts off. To disable the light from shutting off, select the INFINITY icon.
	ON OFF BRIGHTNESS ON BRIGHTNESS ON STANGEY DAN STANGEY THE SENSTITUTY DAYLIGHT RESET	SENSITIVITY	Sets the sensitivity to which the sensor will detect motion.
		DAYLIGHT	The lux setting that the light fixture will turn on/off. If the ambient lux is more than the defined lux setting, the fixture & sensor function will turn off and remain off until the ambient lux is below the setting. Long press until the daylight indicator light is on. Then press to select the desired lux setting.
Bottom Section: Button Setting Area		RESET	Resets the light fixture sensor parameters to the default settings.
	O C TEST	-/+	Press to increase or decrease brightness from 0% to 100%.
		TEST	Press to test the sensor (hold time is only 3s).

Note: The sensor cannot be programmed with the remote control when standing right under it. It is recommended to use brand new batteries in remote control.

PROGRAMMING INSTRUCTIONS

- 1. PressON/OFF button
- 2. Select Settings
 - Select brightness level by pressing Brightness Button.
 - Select hold time by pressing Hold Time Button.
 - Select Stand by Dim by pressing Stand By Dim Button.
 - Select Stand by Time by pressing Stand By Time Button.
 - · Select Sensitivity by pressing Sensitivity Button.
 - Optional: If Daylight sensor is desired, long press Daylight Button and then choose the daylight setting.
- 3. Press send, fixture responds to signal by strobing.



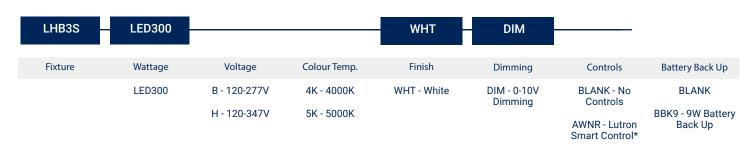
BATTERY BACK UP DETAILS:

TECHNICAL SPECIFICATIONS				
Rated Input Voltage	100-347VAC			
Input Current	20-100mA			
Input Power	8W			
Power Factor	0.6 @ 100VAC, 0.5 @347 VAC			
Output Wire L-out N-out (LED load input)	AC 6A Max			
Output Voltage Range	DC 15-50V, 55V Max			
Output Voltage (Emergency Mode)	9W			
Recharge Current	0-200mA			
Recharge Time	24 Hours			
Discharge Time	90 Minutes			
Maximum Case Temperature Tc	70°C			
Ambient Operating Temperature Ta	10-60°C			
Service Life	50,000 Hours			
RFI/EMI	FCC			

^{*}Battery Back Up is factory installed inside housing.



ORDERING GUIDE:



Note: Standard fixture comes with 6ft long suspending chain.

*Factory installed Lutron Athena Wireless Node with RF only (A-WN-D01-RF-WH). Gateway and controller not included.

ACCESSORIES

081073 - LHB3S PENDANT/SURFACE MOUNT KIT

081076 - LHB3S WIRE GUARD KIT

080909 - DC MOTION SENSOR

080970 - DC MOTION SENSOR REMOTE CONTROL

081326 - HB-LED/LHB-LED 10FT CORD 600V