

# SL2-LED20 LED Strip Light

etb					
SPECIFICATIONS					
Watts	20 W				
Lumens	2661 lm				
Efficacy	138.38 Lm/W				
Replaces Up To	2 Lamp T8 17W				
Colour Temp**	Selectable - 3K, 4K, 5K				
Certification	cULus, IP20				
Operating Temp	-30°C to +40°C				
Voltage	120-347V				
LED Life (L70)	>100,000 hours				
Housing Material	Steel				
Lens Material	Polycarbonate				
Lens Type	Frosted				
Mounting	Surface mount, suspended mount using linear ceiling pendant mount kit.				
Total Harmonic Distortion	2.6%				
Power Factor	0.993				
CRI	85				
Internal Surge Protection	6KV				
Weight	2.8 lbs				

\*\*Colour temperature is selectable and can be adjusted on the fixture through a switch. The default switch setting is set to 4K on the fixture.



## DESCRIPTION

The SL2-LED20 strip light provides a highly efficient lumen output of approx. 2400 lumens ideal for replacing 2 Lamp T8 17W fixtures. The frosted linear lens provides uniform light distribution ideal for use in shops, coves and general area lighting.

## **APPLICATIONS**

**Cove Lighting** 



Shops



General Area Lighting

# **FEATURES**

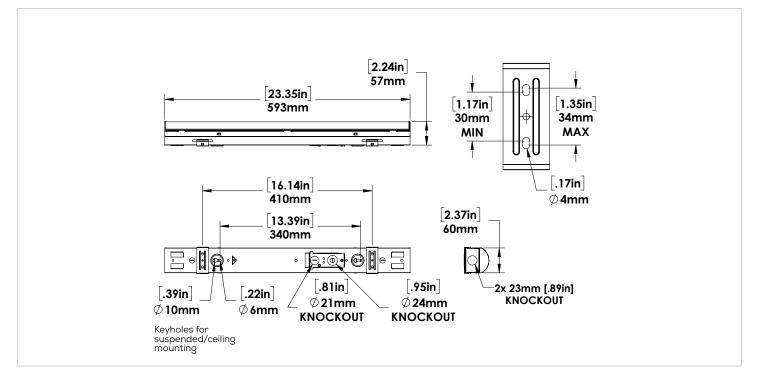
 Fixture can be set at a colour temperature of 3000K, 4000K or 5000K while installing through a switch inside the housing

. . . . . . . . . . . . .

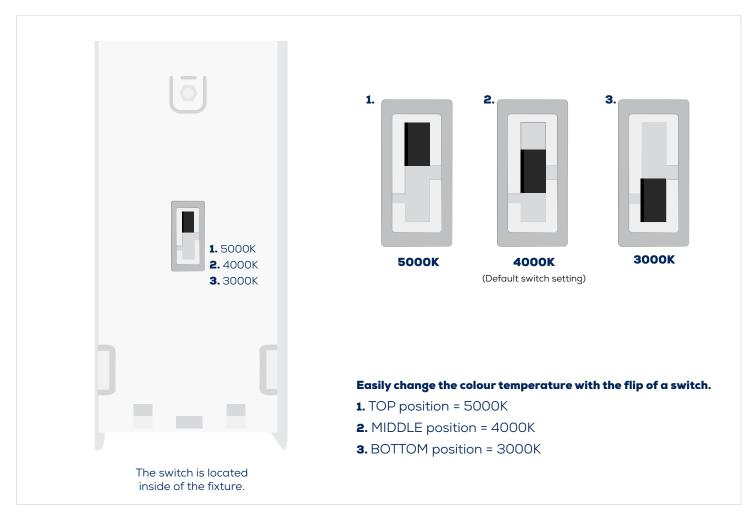
- Narrow, linear design with frosted lens for uniform light distribution
- Join up to 35 fixtures on a single circuit using easy connector steel plates. NOTE: Fixtures are daisy chained with line wires fished though the housing continuous row.
- Options: Dimming high frequency motion sensor, remote control, wire cage, reflector wings, linear ceiling pendant mount kit.
- Optional factory-installed smart lighting control available: Lutron Athena Wireless smart control allows zone and control changes digitally and wirelessly.



## DIMENSIONS



## **COLOUR SELECTABLE SWITCH**





## LINEAR CEILING PENDANT MOUNT KIT

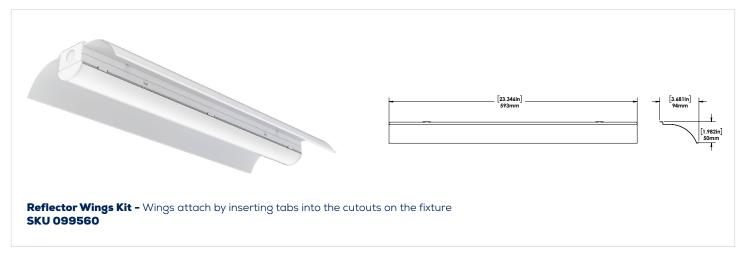
#### **Linear Ceiling Pendant Mount Kit**

Contains 2 x 5 foot aircraft cables with ceiling mounting plates, fixture mounting rod and nut, 6 drywall anchors, and 6 screws.

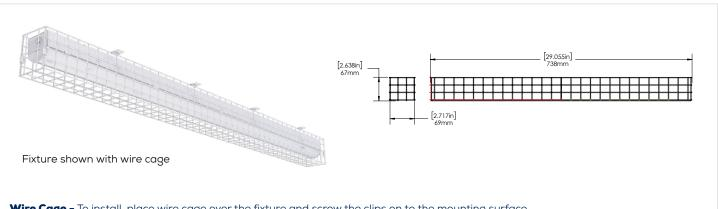
#### SKU 089814



### **REFLECTOR WINGS**



#### WIRE CAGE



# Wire Cage – To install, place wire cage over the fixture and screw the clips on to the mounting surface. **SKU 002270**

End caps of the wire cage are removable which allows installer to connect multiple fixtures with wire cages seamlessly. To connect two wire cages together, order the hardware kit 002383.

#### **MOTION SENSOR SPECIFICATIONS**

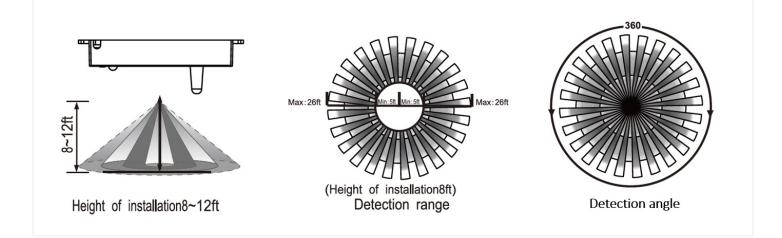
POWER SUPPLY	12V-24VDC*			
HIGH FREQUENCY SYSTEM	5.8GHZ +/-75MHZ (HIGH FREQUENCY MICROWAVE OUTPUT)			
DIM CONTROL OUTPUT	0-10V, MAX. 25MA SINKING CURRENT			
DETECTION RADIUS/ANGLE	MAX 8M (26FT) AT 360°			
MOUNTING HEIGHT	MAX 3.6M (12FT)			
REMOTE CONTROL RANGE	MAX 15M (50FT)			
HUMIDITY	MAX 95% RELATIVE HUMIDITY			
OPERATING TEMP.	-40°C TO 70°C (MOTION SENSOR) 0°C TO 50°C (REMOTE CONTROL)			
INSTALLATION	FACTORY INSTALLED			
PROGRAMMING	USING DIP SWITCHES ON SENSOR OR USING RC-100 REMOTE (SOLD SEPARATELY)			

\*12VDC AUX AVAILABLE FROM THE LED DRIVER- CAN BE USED FOR MOTION SENSOR AND OTHER LIGHTING CONTROLS.

DEFAULT MOTION SENSOR SETTINGS							
BRIGHTNESS	SENSITIVITY	HOLD TIME	DAYLIGHT SENSOR	STAND-BY DIM	STAND-BY TIME		
100%	100%	10 seconds	Disabled	DIM: 30%	60 minutes		

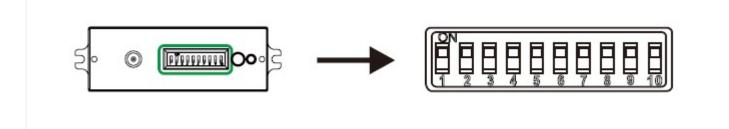
ONCE POWERING THE LIGHT FIXTURE, THE MOTION SENSOR WILL USE THE FOLLOWING DEFAULT PARAMETERS TO OPERATE.

#### **MOTION SENSOR COVERAGE**

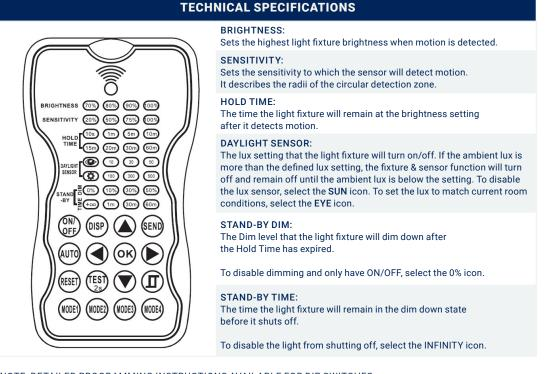




### **ADJUSTING MOTION SENSOR SETTINGS USING DIP SWITCHES**



## ADJUSTING MOTION SENSOR SETTINGS USING RC-100 REMOTE

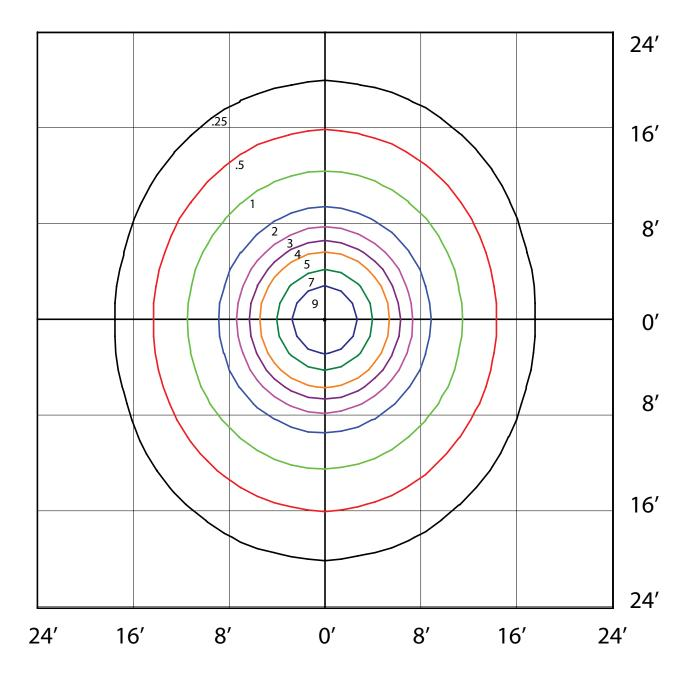


NOTE: DETAILED PROGRAMMING INSTRUCTIONS AVAILABLE FOR DIP SWITCHES AND RC-100 REMOTE IN MOTION SENSOR & REMOTE CONTROL MANUAL.

# SL2-LED20-B-4K-DIM(SL2-LED20-B-VK-DIM **MOUNTED AT 8 FEET**

Total Lumens = 2448

Mounting Height = 8 Ft Maximum Calculated Value = 11.55 Fc





## **ORDERING GUIDE**



AWNR - LUTRON SMART CONTROL\*\*

\*Standard Configuration.

\*\*Factory installed Lutron Athena Wireless Node with RF only (A-WN-D01-RF-WH). Gateway and controller not included.

#### FIELD INSTALLED ACCESSORIES

#### CHECK THE ACCESSORIES YOU WISH TO ORDER:

089814 LINEAR CEILING PENDANT MOUNT KIT

002270 SL2-LED WIRE CAGE

002383 SLX-LED/SLH4-LED WIRE CAGE HARDWARE KIT FOR CONTINUOUS ROW\*

099560 SL2-LED REFLECTOR WINGS KIT - WHT

087016 RC-100 MOTION SENSOR REMOTE CONTROL

\*002383 is a hardware kit for connecting 2 wire cages