Project Type Date Notes





SL8-LED60

LED Strip Light

| = 36 | |
|------------------------------|--|
| SPECIFICATIONS | |
| Watts | 61 W |
| Lumens | 8669 lm |
| Efficacy | 142.09 Lm/W |
| Replaces Up To | 2 Lamp 8ft T8 |
| Colour Temp** | Selectable - 3K, 4K, 5K |
| Certification | cULus, IP20 |
| Operating Temp | -30°C to +40°C |
| Voltage | 120-277V*, 120-347V* |
| LED Life (L70) | >100,000 hours |
| Housing Material | Steel |
| Lens Material | Polycarbonate |
| Lens Type | Frosted |
| Mounting | Surface mount, suspended mount using linear ceiling pendant mount |
| Total Harmonic Distortion | 4.8% |
| Power Factor | 0.992 |
| CRI | 85 |
| Internal Surge Protection | 6KV |
| Weight | 7.7 lbs |
| | |

^{*} Standard Configuration

^{**}Colour temperature is selectable and can be adjusted on the fixture through a switch. The default switch setting is set to 4K on the fixture.











DESCRIPTION

The SL8-LED60 strip light provides a highly efficient lumen output of approx. 8000 lumens ideal for replacing 2 lamp 8ft T8 fixtures. The frosted linear lens provides uniform light distribution ideal for use in shops, coves and general area lighting.

APPLICATIONS







Shops

Cove Lighting

General Area Lighting

FEATURES

- Fixture can be set at a colour temperature of 3000K, 4000K or 5000K through a switch inside the housing
- Narrow, linear design with frosted lens for uniform light distribution
- Join up to 12 fixtures on a single circuit using easy connector steel plates. Fixtures are daisy chained with line wires fished though the housing continuous row.
- Options: dimming high frequency sensor (inside housing), wire cage, reflector wings, linear ceilling pendant mount kit
- Optional factory-installed smart lighting control available: Lutron Athena Wireless smart control allows zone and control changes digitally and wirelessly.



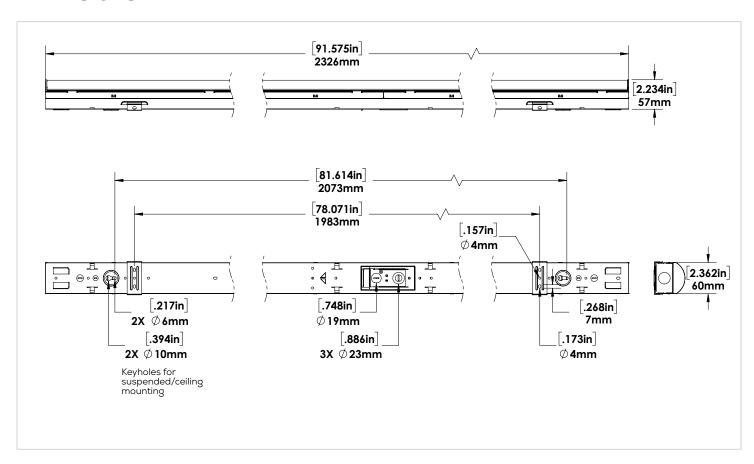
FULL SPECIFICATIONS

| DESCRIPTION | VOLTAGE (V) | INPUT POWER (W) | LIGHT OUTPUT | EFFICACY (Lm/W) | THD | PF | CRI |
|--------------------|-------------|--------------------|-----------------|--------------------|-----|-------|-----|
| SL8-LED60-B-VK-DIM | 120-277 | 62 | 8536 | 137.92 | 4.7 | 0.995 | 85 |
| SL8-LED60-H-VK-DIM | 120-347 | 61 | 8669 | 142.09 | 4.8 | 0.992 | 85 |

LEGEND

B - 120V-277V, H- 120-347V VK - Selectable CCT DIM - 0-10V Dimming

DIMENSIONS

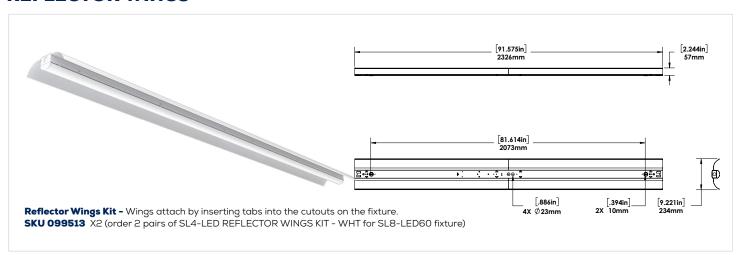




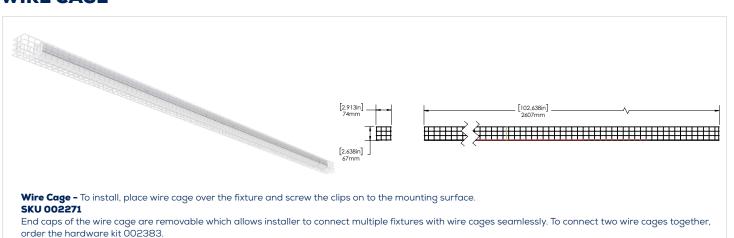
LINEAR CEILING PENDANT MOUNT KIT



REFLECTOR WINGS

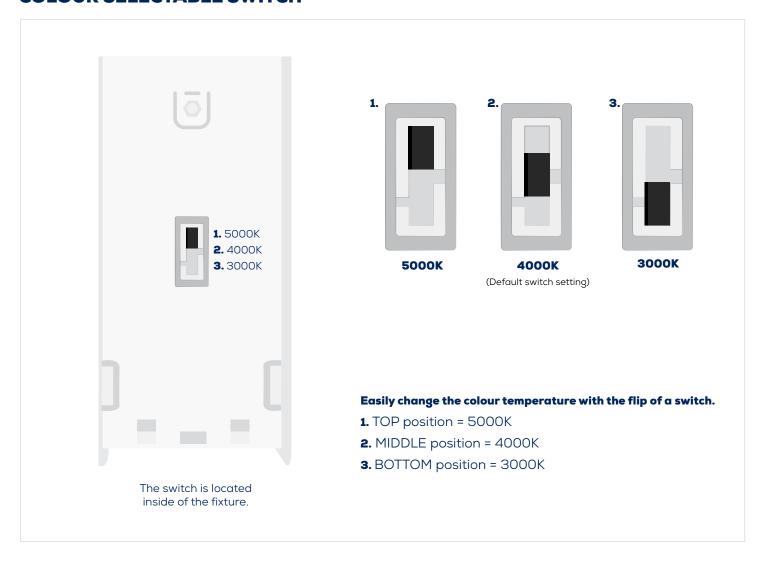


WIRE CAGE





COLOUR SELECTABLE SWITCH





DHFS MOTION SENSOR

Dimming High Frequency Motion Sensor is factory installed.

| BRIGHTNESS | SENSITIVITY | HOLD TIME | DAYLIGHT SENSOR | STAND-BY DIM | STAND-BY TIME |
|------------|-------------|-----------|--------------------|-----------------|------------------|
| 100% | 100% | 5 minutes | Disabled | DIM: 30% | 60 minutes |

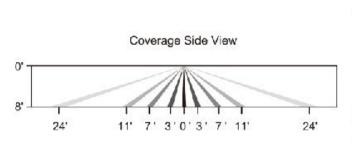
RC100 REMOTE




** Required additional purchase for custom configurations

| DHFS SENSOR SPECIFICATIONS | | | | |
|----------------------------|--|--|--|--|
| | | | | |
| POWER SUPPLY | 100-277 VAC, SINGLE PHASE, 60HZ | | | |
| | 100-347 VAC, SINGLE PHASE, 60HZ | | | |
| | 208/230/480 VAC, PHASE TO PHASE, 60HZ | | | |
| MAXIMUM LOAD | 100-120 VAC, 800W, TUNGSTEN | | | |
| | 100-120 VAC, 800W, ELECTRONIC BALLAST/LED DRIVER | | | |
| | 230-240 VAC, 300W, ELECTRONIC BALLAST/LED DRIVER | | | |
| | 277 VAC, 1200W, ELECTRONIC BALLAST/LED DRIVER | | | |
| | 347 VAC, 1200W, ELECTRONIC BALLAST/LED DRIVER | | | |
| | 480 VAC, 480W, ELECTRONIC BALLAST/LED DRIVER | | | |
| HIGH FREQUENCY SYSTEM | 5.8GHZ +/-75MHZ | | | |
| DIM CONTROL OUTPUT | 0-10V DC DIMMING, 25MA | | | |
| DETECTION RADIUS/ANGLE | MAX 8M (26FT) AT 360° | | | |
| MOUNTING HEIGHT | MAX 6M (20FT) | | | |
| HUMIDITY | MAX 95% RELATIVE HUMIDITY | | | |
| OPERATING TEMP. | -40°C TO +70°C | | | |
| CYCLES | 200,000 ON/OFF CYCLES | | | |
| CERTIFICATIONS | CRUUS, FCC | | | |
| PROGRAMMING | WIRELESS PROGRAMMING USING RC-100 REMOTE | | | |

DHFS DETECTION RANGE & RADIUS/ANGLE







BATTERY BACK UP DETAILS:

| TECHNICAL SPECIFICATIONS | | | | |
|--|----------------------------|--|--|--|
| Rated Input Voltage | 100-347VAC | | | |
| Input Current | 20-100mA | | | |
| Input Power | 8W | | | |
| Power Factor | 0.6 @ 100VAC, 0.5 @347 VAC | | | |
| Output Wire L-out N-out (LED load input) | AC 6A Max | | | |
| Output Voltage (Emergency Mode) | 8W | | | |
| Recharge Current | 0-200mA | | | |
| Recharge Time | 24 Hours | | | |
| Discharge Time | 90 Minutes | | | |
| Maximum Case Temperature Tc | 70°C | | | |
| Ambient Operating Temperature Ta | 10-60°C | | | |
| Service Life | 50,000 Hours | | | |
| RFI/EMI | FCC | | | |

^{*}Battery Back Up is factory installed inside housing.

ORDERING GUIDE



FIELD INSTALLED ACCESSORIES

CHECK THE ACCESSORIES YOU WISH TO ORDER:

002271 SL8-LED WIRE CAGE

002383 SLx-LED/SLH4-LED WIRE CAGE HARDWARE KIT FOR CONTINUOUS ROW*

089814 LINEAR CEILING PENDANT MOUNT KIT

099513 SL4-LED REFLECTOR WINGS KIT - WHT $\,$ - Order 2 pairs for SL8-LED fixture.

^{*002383} is a hardware kit for connecting 2 wire cages